

Specifications

F.O.B Sedalia, Missouri 65301



303

OPTIONS:

- Safety pilots
- Stainless steel liner
- Stainless steel feet
- Adapter plates
- Spillage pans
- Drop type brackets for cutting board
- ☐ Stainless steel dish shelf under cutting board
- Travslides and workshelves
- □ Foodshields

Approvai Staiip(S).							

PRODUCT INFORMATION:					
PROJECT: _					
ITEM:					
QUANTITY:					
MODEL:					

Aerohot™ Foodservice Hot Food Units - Gas

Ц	302	2 top openings
	303	3 top openings
	304	4 top openings
	305	5 top openings

TOP:

- 20 gauge, stainless steel
- Die-stamped openings 12" x 20"
- Poly carving board 7"W x 1/2" thick with 18 gauge stainless steel support shelf and die-stamped brackets

HEAT COMPARTMENTS:

- Die-formed galvanized steel 8" deep
- Insulated on all four sides and bottom with fiberglass

BODY AND INTERIOR SHELF:

- 20 gauge, 430 Series stainless steel body
- 20 gauge, 430 Series stainless steel undershelf
- 430 Series stainless steel tubular legs with adjustable plastic feet

CONTROLS

- Natural or Propane, as specified
- Galvanized steel radiation plate in each compartment
- Gas pressure regulator furnished in each unit
- Burners controlled by individual adjustable valves

AGENCY LISTINGS:





DUKE MANUFACTURING CO. 2305 N. Broadway St. Louis, MO 63102

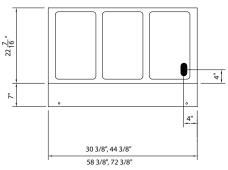
800.735.3853 Toll Free 314.231.5074 Fax www.dukemfg.com SS-DM-0001-AFS-02

SHORT FORM SPECIFICATIONS:

Aerohot™ Foodservice - Hot Food - Gas. Heavy gauge tops w/ 430 series s/s body, under shelf and legs of heavy gauge 430 series s/s, 12"x 20" hot food wells, 8" fully insulated galvanized liner, adjustable gas valve controls with adjustable pilot light, s/s top w/1/2" thick x 7" wide poly carving board, s/s open base w/under shelf, legs & feet. Each burner rated at 2,500 BTU for Propane or 1,000 for Natural. Unit shipped semi-knocked down. NOTE: Not available on casters.

SPECIFY NATURAL OR PROPANE

Gerohot



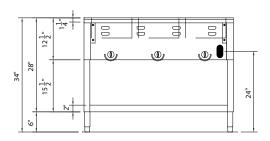
TOP VIEW

MODEL:

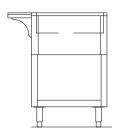
Aerohot™ Foodservice **Hot Food Units - Gas**

302 2 top openings 303 3 top openings 304 4 top openings 305 5 top openings

- GAS CONNECTION



FRONT VIEW



RIGHT SIDE VIEW

DIMENSIONS:

DIMENSIONS: Freight Class: 85										
	Length		Width		Height		Тор	Cube ft.	Weight	
Model	in	cm	in	cm	in	cm	Openings	Crated	lbs	kg
302	30-3/8	77.2	22-7/16	57.1	34	86.4	2	23.4	100	45.4
303	44-3/8	112.8	22-7/16	57.1	34	86.4	3	32.5	110	49.9
304	58-3/8	148.3	22-7/16	57.1	34	86.4	4	41.5	125	56.7
305	72-3/8	183.9	22-7/16	57.1	34	86.4	5	50.5	185	83.9

POWER SUPPLY: High altitude orifice available - specify elevation. SPECIFY NATURAL OR PROPANE. 1/2" connection

Model	# Burners	Total BTU
302	2	5,000
303	3	7,500
304	4	10,000
305	5	12,500

NOTE: No combustible materials should be stored on bottom shelf. NOT AVAILABLE IN PORTABLE MODELS. No provisions shall be made for overshelves or trayslides to be mounted.



DUKE MANUFACTURING CO. 2305 N. Broadway St. Louis, MO 63102

800.735.3853 Toll Free 314.231.1130 In Missouri 314.231.5074 Fax www.dukemfg.com