

D		
Droi	IOOT	
Pro	ECL	

Model # : Item # :

Qty :

Available W/H :

Approval :

Chef Bases (Extended Top)

Chef Bases Super Deluxe Series

Model : TCBE-96SDR





NO MAINTENANCE REQUIRED

failure by automatically brushing daily.

to the interior of cabinet

Durable stainless steel drawers

Self-cleaning condenser device Only at Turbo Air

a certain level of accumulation. At some point, when they are over the

The accumulation of dust in the condenser causes the failure or breakdown of refrigerators. Refrigerators run normally until they reach

limit, their performance drops quickly resulting in damage to, or

disposal of the stored products in refrigerators. The self-cleaning condenser device keeps the condenser clean and prevents system

Strong body and durable construction

Built with heavy duty 16 gauges stainless steel Chef Base top is

manufactured of one-piece reinforced stainless steel to ensure

Top is insulated to eliminate heat transfer



Efficient refrigeration system

Turbo Air's solid door refrigerators are designed with oversized and balanced (CFC Free R-134A) refrigeration systems. These include efficient evaporators and condensers for faster cooling and greater efficiency.

Side mount compressor unit

By positioning the compressor on the side of the unit, refrigerators can now be serviced without being moved. Our innovative, front breathing feature also allows this model to provide high efficiency in narrow spaces.

- High-density polyurethane insulation
 The entire cabinet structure and solid doors are foamed-in-place
 using high density, CFC free polyurethane insulation.
- Refrigerator holds 33°F ~ 38°F for the best in food preservation

					(136) <u>(Nin</u> s V	Depoint 2008
Model	Drawers	CU./FT.	Countertop Weight Capacity (lbs.)	HP	AMPS	Crated Weight (lbs.)	$L \ge D \ge H^*$ (inches)
TCBE-96SDR	4	23	1435	1/4	6.3	517	963/8 x 32 x 201/2

durability.

* Height does not include 6" for caster height.

Chef Bases (Extended Top)

ELECTRICAL DATA	TCBE-96SDR				
Voltage	115/60/1				
Plug Type	() NEMA 5-15P				
Full Load Amperes	6.3				
Compressor HP	1/4				
Cord Length (ft.)	9				
Refrigerant	R-134A				
DIMENSIONAL DATA					
Ext. Length Overall (in.)	963/8 (2449mm)				
Ext. Depth Overall (in.)	32 (813mm)				
Ext. Height Overall (in.)*	201/2 (521mm)				
# of Drawers	4				
# of Pans	72				
Net Capacity (cu. ft.)	23				
Net Weight (lbs.)	484				
Gross Weight (lbs.)	517				

Design and specifications subject to change without notice.

Actual shipping weight may differ due to extra packing materials for product protection.

* Height does not include 6" for caster height.

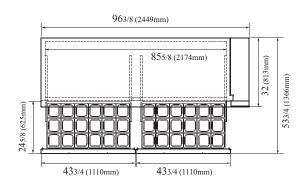
WARRANTY: 3 Year Parts and Labor Warranty Additional 2 Year Warranty on Compressor

- Self-contained system
- 5" dia. swivel casters standard
- Legs available (optional)

OPTIONAL ACCESSORIES :

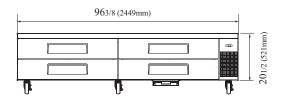
G" stainless steel leg: 30221M0600

Chef Bases Super Deluxe Series (unit : inch)

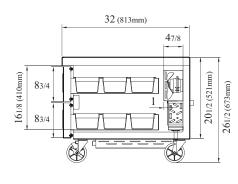


PLAN VIEW

PLAN VIEW



FRONT VIEW



SIDE VIEW

Ver.201601

Turbo Air : 800-627-0032 **GK** : 800-500-3519



Turbo air

(GERMAN

KNIFE

■ Warranty : 800-381-7770 ■ AC : 888-900-1002



